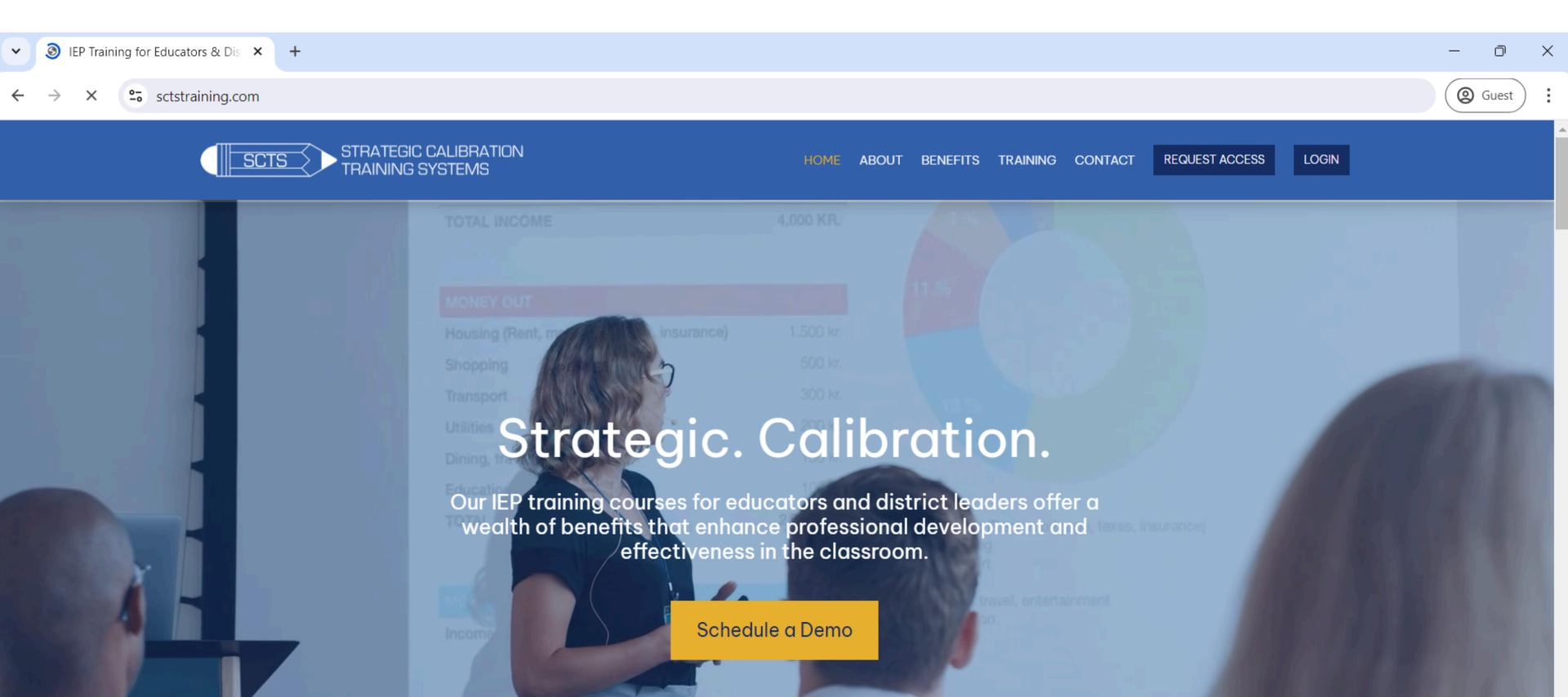
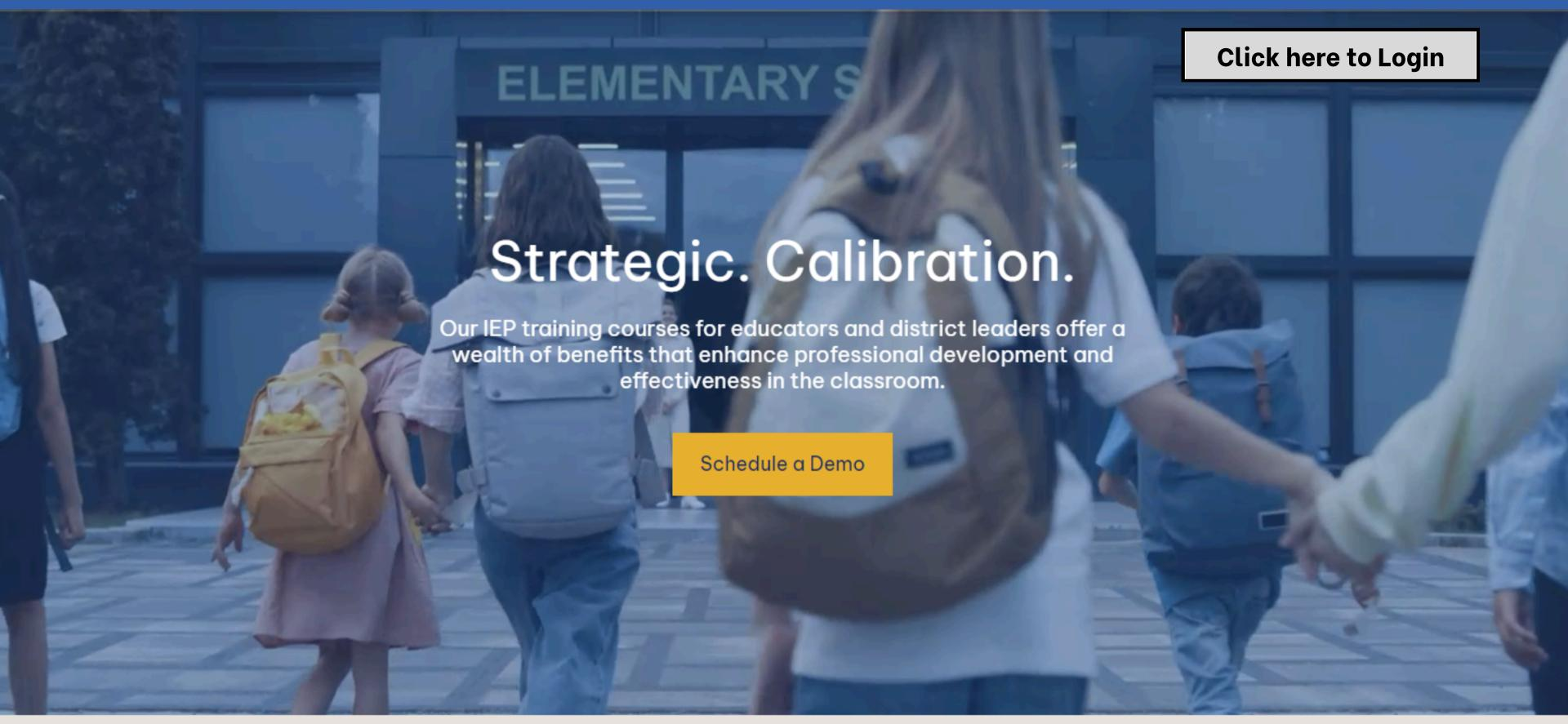
# Getting Started with SCTS Training

# Open your web browser (e.g., Chrome, Firefox, Safari). Go to <a href="https://sctstraining.com/">https://sctstraining.com/</a> and press ENTER to load the page








# **Account Login**

	In the lo
Password	Addre
☑ Remember Me	
	Click
LOGIN!	

In the login form, enter your Email Address and Password in the appropriate field.

Click "LOGIN!" to proceed.

### **My Courses**



This page is where you will find the list of courses that is available to you.

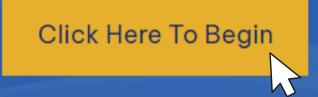
Click on any course you'd like to begin by selecting the circle above.

© 2024 - Strategic Calibration Training Systems



# WELCOME TO STRATEGIC CALIBRATION TRAINING SYSTEMS

# THE NEW MASSACHUSETTS IEP TRAINING COURSE



Click here if you wish to start the course



#### Course Progress

0%

Introduction to The New IEP

Getting Started with The New IEP

Developing the IEP

IEP 1

IEP 2

IEP 3

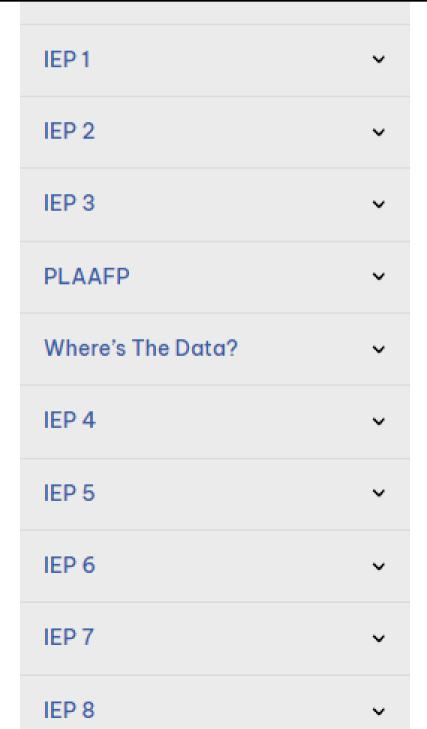
**PLAAFP** 

Where's The Data?

Introduction to The New IEP

Getting Started with The New 
IEP

#### Click the arrow down to view the lessons



Course Progress

0%

#### Introduction to The New IEP



v

 Introduction: About Our IEP Training Course

#### Click the same arrow to hide the lessons

- Introduction: Why These Changes Are Being Implemented
- Meet Grady, Our Al Developed Student
- Introduction: What's Changing? IEP 2001 vs 2023
- Introduction: IEP Sections 1-8
- Introduction: IEP Crosswalk
- Introduction: Responsive Teams
- Introduction: IEP Improvement Timeline
- Check for Understanding: Introduction to The New IEP

Getting Started with The New VIEP

Developing the IEP

IEP 1

## **My Notepad**

25 Search for notes... Search

Notes	Date
Introduction: Responsive Teams Introduction: Responsive Teams	August 21, 🖶 🖟 🗑 😭
Introduction: IEP Crosswalk Introduction: IEP Crosswalk	August 21,

**DOWNLOAD SELECTED** 

This page is where you will find your notes taken/saved throughout the course.



# My Account/Profile

First Name	
Last Name	
E-mail	Changing the email address will also change the login username and will require re-login.
Company Name	
Phone Number	

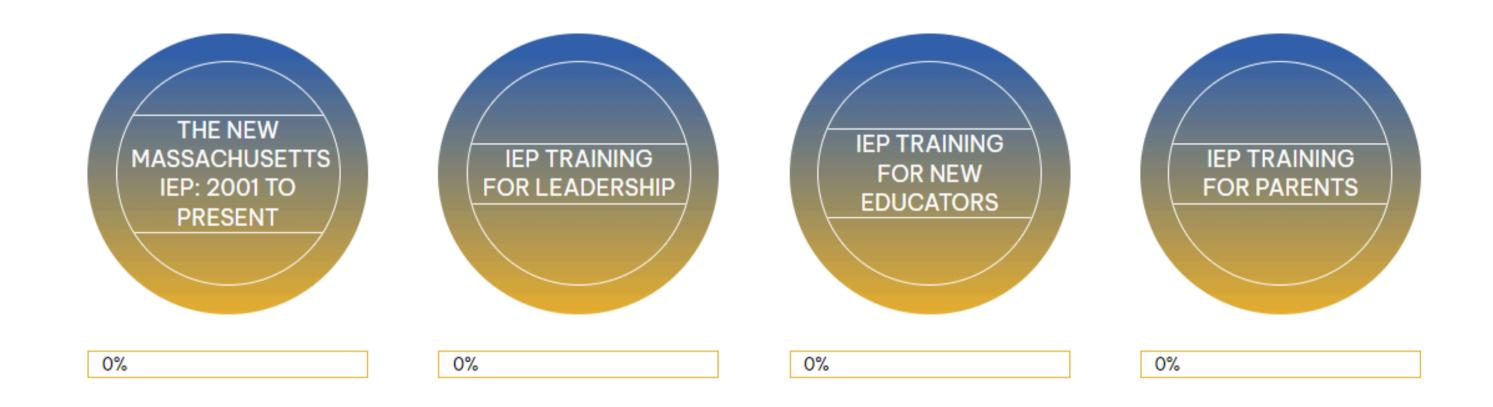
This page is where you can edit/update your account details

# After editing/updating the fields, click update to save your changes

Existing Password	••••••
New Password	
Confirm New Password	
	Update

# **My Courses**

Click the Logout button to securely log out of your account





## **Account Login**

Email
Password
☑ Remember Me
LOGIN!
Send me a Snappy Login Link™ instead.

Lost your password?

You will be redirected to the login screen, confirming that you have successfully logged out.